# The Global Fund, PEPFAR, and Republic of South Africa Demand Management Data: 18-Month Consolidated Forecast

July 2020







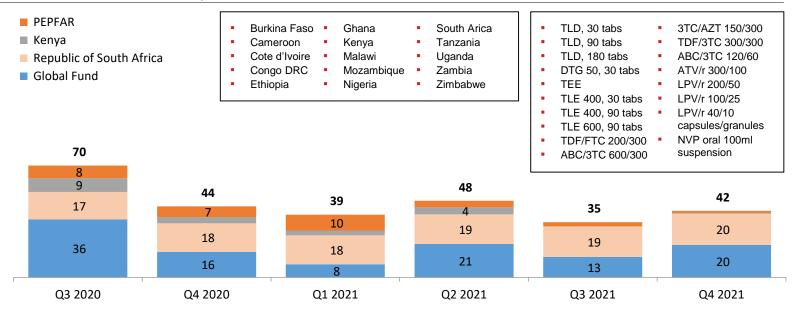
# Caveats and limitations to the current version of the visibility data

- Conservative estimates based on currently confirmed orders and firm demand
- Prepared based on data currently available to The Global Fund, Kenya, PEPFAR, and South Africa
- Preliminary estimates for discussion and planning not final purchase commitments
- May not yet fully capture lead times between order placement at manufacturer and incountry delivery
- Ninth joint consolidated procurement forecast

## **Total ARV Forecast**

#### **Consolidated Demand Outlook**

Q3 2020 - Q4 2021, Number of packs, millions



DISCLAIMER: This is an initial version of the forecast, and may contain inaccuracies - please refer to caveats and data limitations on slide 1.

### TLD, 30 Tabs

#### **Consolidated Demand Outlook**

Q3 2020 - Q4 2021, Number of packs, millions

#### PEPFAR

#### Kenya

- Republic of South Africa
- Global Fund



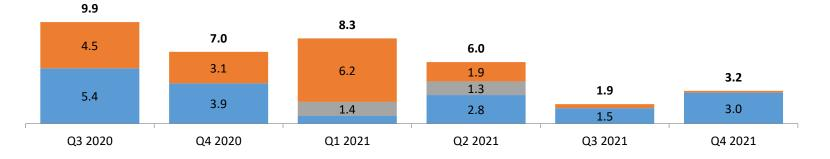
DISCLAIMER: This is an initial version of the forecast, and may contain inaccuracies - please refer to caveats and data limitations on slide 1.

### TLD, 90 Tabs

### Consolidated Demand Outlook

Q3 2020 - Q4 2021, Number of packs, millions

- PEPFAR
- Kenya
- Global Fund



DISCLAIMER: This is an initial version of the forecast, and may contain inaccuracies - please refer to caveats and data limitations on slide 1.

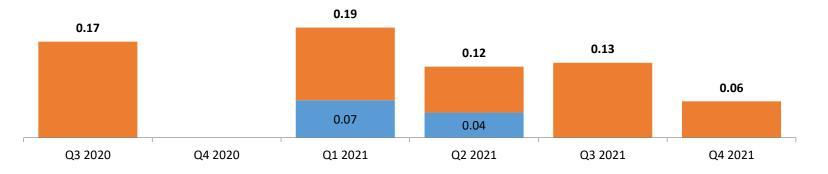
### TLD, 180 Tabs

Consolidated Demand Outlook

Q3 2020 - Q4 2021, Number of packs, millions

PEPFAR

Global Fund



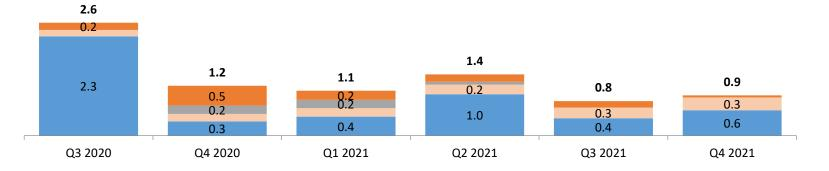
DISCLAIMER: This is an initial version of the forecast, and may contain inaccuracies - please refer to caveats and data limitations on slide 1.

### DTG 50, 30 Tabs

#### Consolidated Demand Outlook

Q3 2020 - Q4 2021, Number of packs, millions

- PEPFAR
- Kenya
- Republic of South Africa
- Global Fund



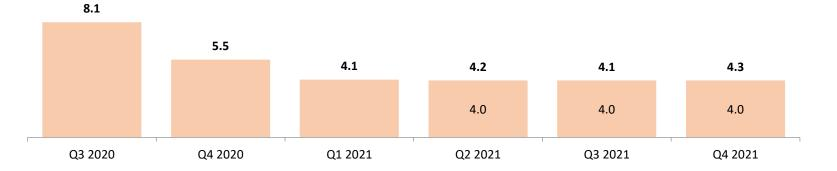
DISCLAIMER: This is an initial version of the forecast, and may contain inaccuracies - please refer to caveats and data limitations on slide 1.

TEE

#### Consolidated Demand Outlook

Q3 2020 - Q4 2021, Number of packs, millions

#### Republic of South Africa



DISCLAIMER: This is an initial version of the forecast, and may contain inaccuracies - please refer to caveats and data limitations on slide 1.

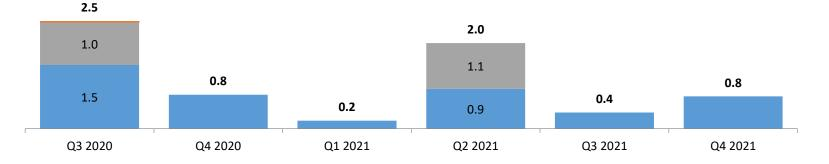
These slides contain a conservative estimate for demand management between the four programs. As such, there may be future volumes not yet financially committed or confirmed.

### TLE 400, 30 Tabs

Consolidated Demand Outlook

Q3 2020 - Q4 2021, Number of packs, millions

- PEPFAR
- Kenya
- Global Fund



DISCLAIMER: This is an initial version of the forecast, and may contain inaccuracies - please refer to caveats and data limitations on slide 1.

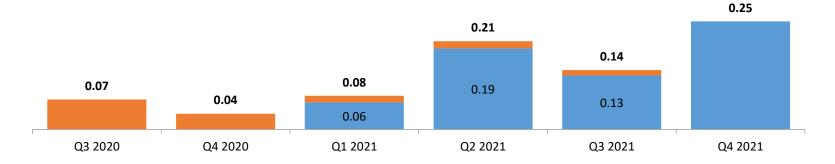
### TLE 400, 90 Tabs

Consolidated Demand Outlook

Q3 2020 - Q4 2021, Number of packs, millions

PEPFAR

Global Fund



DISCLAIMER: This is an initial version of the forecast, and may contain inaccuracies – please refer to caveats and data limitations on slide 1.

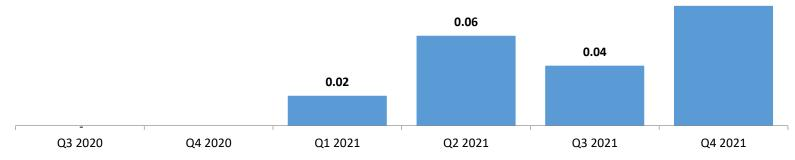
These slides contain a conservative estimate for demand management between the four programs. As such, there may be future volumes not yet financially committed or confirmed.

## TLE 600, 90 Tabs\*

Consolidated Demand Outlook

Q3 2020 - Q4 2021, Number of packs, millions

#### Global Fund



0.08

\*Some volumes may manifest in orders for packs of 30.

DISCLAIMER: This is an initial version of the forecast, and may contain inaccuracies – please refer to caveats and data limitations on slide 1. These slides contain a conservative estimate for demand management between the four programs. As such, there may be future volumes not yet financially committed or confirmed.

## TDF/FTC 200/300

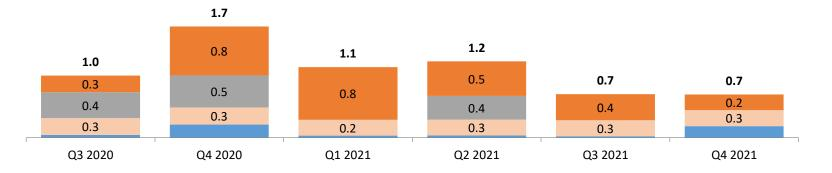
#### **Consolidated Demand Outlook**

Q3 2020 - Q4 2021, Number of packs, millions

#### PEPFAR

#### Kenya

- Republic of South Africa
- Global Fund



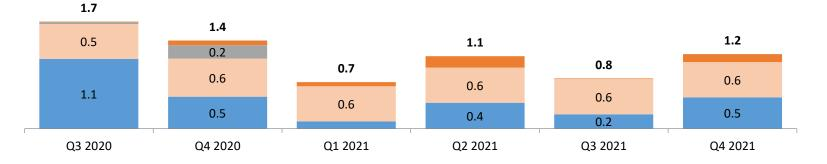
DISCLAIMER: This is an initial version of the forecast, and may contain inaccuracies - please refer to caveats and data limitations on slide 1.

## ABC/3TC 600/300

### **Consolidated Demand Outlook**

Q3 2020 - Q4 2021, Number of packs, millions

- PEPFAR
- Kenya
- Republic of South Africa
- Global Fund



DISCLAIMER: This is an initial version of the forecast, and may contain inaccuracies - please refer to caveats and data limitations on slide 1.

## 3TC/AZT 150/300

### **Consolidated Demand Outlook**

Q3 2020 - Q4 2021, Number of packs, millions

- PEPFAR
- Kenya
- Republic of South Africa
- Global Fund



DISCLAIMER: This is an initial version of the forecast, and may contain inaccuracies - please refer to caveats and data limitations on slide 1.

These slides contain a conservative estimate for demand management between the four programs. As such, there may be future volumes not yet financially committed or confirmed.

## TDF/3TC 300/300

Consolidated Demand Outlook

Q3 2020 - Q4 2021, Number of packs, millions

PEPFAR

Kenya

Global Fund



DISCLAIMER: This is an initial version of the forecast, and may contain inaccuracies - please refer to caveats and data limitations on slide 1.

## ABC/3TC 120/60, 30 Tabs

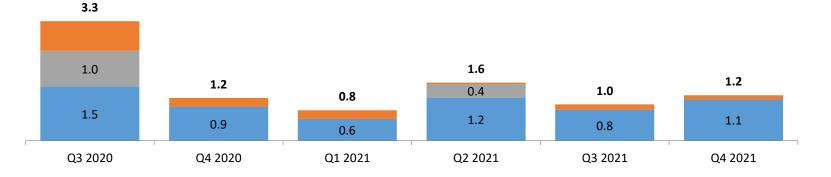
Consolidated Demand Outlook

Q3 2020 - Q4 2021, Number of packs, millions



Kenya

Global Fund



DISCLAIMER: This is an initial version of the forecast, and may contain inaccuracies - please refer to caveats and data limitations on slide 1.

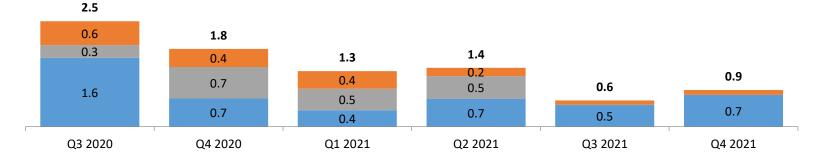
These slides contain a conservative estimate for demand management between the four programs. As such, there may be future volumes not yet financially committed or confirmed.

## ATV/r 300/100

### Consolidated Demand Outlook

Q3 2020 - Q4 2021, Number of packs, millions

- PEPFAR
- Kenya
- Global Fund



DISCLAIMER: This is an initial version of the forecast, and may contain inaccuracies - please refer to caveats and data limitations on slide 1.

### LPV/r 200/50

### **Consolidated Demand Outlook**

Q3 2020 - Q4 2021, Number of packs, millions

- PEPFAR
- Kenya
- Republic of South Africa
- Global Fund



DISCLAIMER: This is an initial version of the forecast, and may contain inaccuracies - please refer to caveats and data limitations on slide 1.

### LPV/r 100/25

### **Consolidated Demand Outlook**

Q3 2020 - Q4 2021, Number of packs, millions

- PEPFAR
- Kenya
- Republic of South Africa
- Global Fund



DISCLAIMER: This is an initial version of the forecast, and may contain inaccuracies - please refer to caveats and data limitations on slide 1.

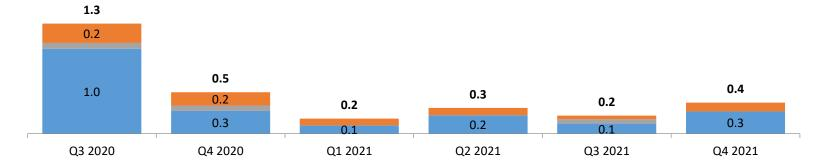
# LPV/r 40/10 Capsules/Granules – Consolidated Demand Forecast Outlook

**Consolidated Demand Outlook** 

Q3 2020 - Q4 2021, Number of packs, millions

- PEPFAR
- Kenya

Global Fund



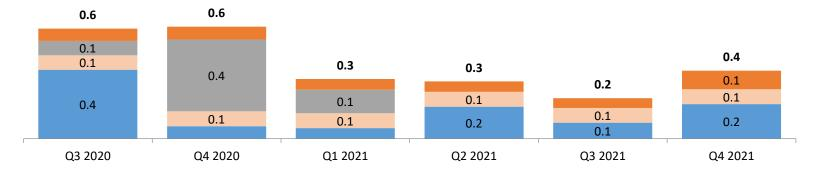
DISCLAIMER: This is an initial version of the forecast, and may contain inaccuracies – please refer to caveats and data limitations on slide 1.

## NVP 100ml Oral Suspension

### Consolidated Demand Outlook

Q3 2020 - Q4 2021, Number of packs, millions

- PEPFAR
- Kenya
- Republic of South Africa
- Global Fund



DISCLAIMER: This is an initial version of the forecast, and may contain inaccuracies - please refer to caveats and data limitations on slide 1.